

Environmental ambition: scope, stringency, and policy mix

Life – Dicet

Herman Vollebergh

Tilburg University & Netherlands Environmental Assessment Agency





Carbon Sorrow

- Economists always know better
 - just weigh goals and instruments in a grand CBA and we all know what to d
- Do we?
 - Real world copes with yellow jackets, climate skeptics and what else?
- Simple solution!
 - You know what, just put a price on cal and return the revenue!
- Is it that simple?





Carbon transition

JNIVERSITY

TILBURG

- Key aim: transition to a carbon neutral economy
 - Carbon is at the core of fossil fuel era
 - Neutrality equires a very deep change of economic system: leap frogging
 - Examples: electricity generation, industries
- Transition: system wide change based on a pre-anounced goal with timepath
 - Example: EU 2050 goal for carbon neutrality
- System change requires more than just a simple carbon tax
 - From dirty to clean production and consumption
 - Lock-in fossil fuel era (see e.g. Acemoglu et al., 2012)

Carbon transition in the mix

- Carbon pricing for primary failure of the system
 - e.g. ETS sectors using ETS
 - Non-ETS through energy taxes and other policies (standards)
- Supplementary policy for failure in knowledge market
 - Innovation spillovers (both R&D and diffusion)
 - Lock-in fossil (bias knowledge stock and 'sunk cost')
- Suplementary policy for other problems
 - State support (healthy functioning of markets)
 - Limited coordination energy policy (e.g. in the EU)
 - Networks and infrastructure





Careful Carbon Pricing

- Key elements in instrument choice design of transitions:
 - Factoring in all aspects of choice behavior (motives, prices, constraints, uncertainty)
- Criteria for evaluation should take stock of the role of design and context ('the devil is in the detail'):
 - Aim: does the instrument target the operational goal?
 - Scope: how much of the regulatory base is addressed?
 - Price: what price for the un(der)priced scarce resource is aimed for?
 - Timing: when is the instrument implemented?
 - Interaction: role of other (overlapping) instruments and policies

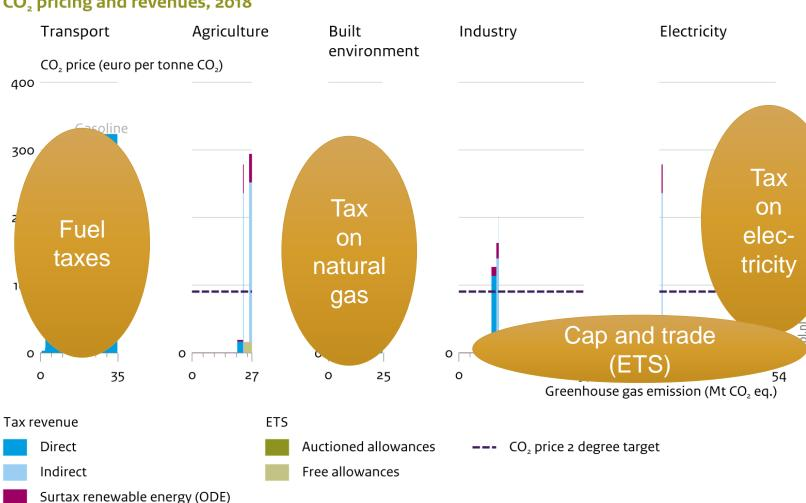


Example: carbon pricing in the Netherlands

Source: PBL

- Use effective carbon taxes and prices (OECD) for proper picture
 - Implicit prices through existing excises: mainly non-ETS; coordinated by EU minimum taxes
 - Explicit prices through capand-trade (ETS)
- Complicated?





CO, pricing and revenues, 2018

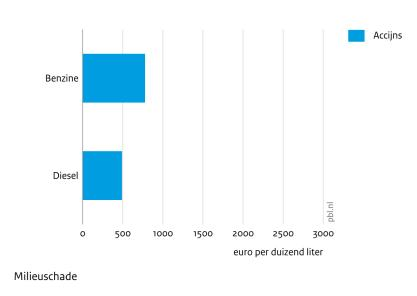
Example: carbon pricing in the Netherlands

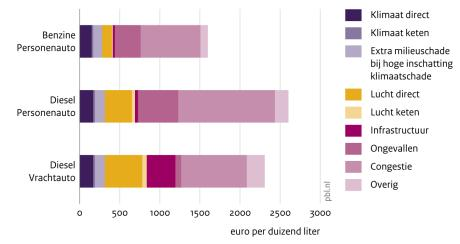
- Economist: just use a simple uniform tax rule as the solution!
- Yes?
- The real world consists of multiple externalities but not always multiple instruments
- No simple solutions!
 Economist should be careful not to contribute to the fuzz!





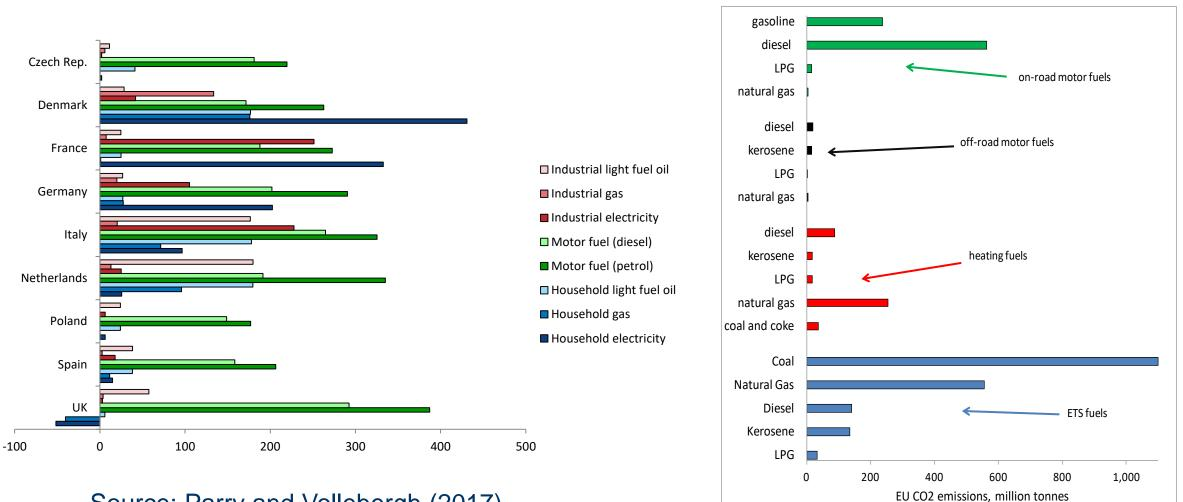
Belastingen





7

Example: energy taxation in the EU



Source: Parry and Vollebergh (2017)



Careful design of carbon pricing necessary

- Additional uniform taxes in Europe may cause inefficiency
 - Cap and trade already exists in ETS sectors
 - Additional tax crowds out cap-and-trade
 - Existing implicit taxes (usually in non-ETS sectors) may already be too high
- Uniform prices (ETS price + tax) helpful only if they take stock of existing role of ETS and the role of other externalities
 - Hybrid schemes: ETS vs taxes in non-ETS
 - ETS is on emissions while taxes are on inputs (mainly gas and electricity)



	EU-ETS	EU Energy taxes
Aim	CO ₂ -emission reduction	CO ₂ reduction, air quality, congestion, etc



	EU-ETS	EU Energy taxes
Aim	CO ₂ -emission reduction	CO ₂ reduction, air quality, congestion, etc
Scope	50% CO ₂ -emissions (Large emitters only + aviation)	Small emitters Scattered picture across fuels



	EU-ETS	EU Energy taxes
Aim	CO ₂ -emission reduction	CO ₂ reduction, air quality, congestion, etc
Scope	50% CO ₂ -emissions (Large emitters only + aviation)	Small emitters Scattered picture across fuels
Price	Market (below SCC) Market stability reserve	Minimum tax rates Above/below SCC



	EU-ETS	EU Energy taxes
Aim	CO ₂ -emission reduction	CO ₂ reduction, air quality, congestion, etc
Scope	50% CO ₂ -emissions (Large emitters only + aviation)	Small emitters Scattered picture across fuels
Price	Market (below SCC) Market stability reserve	Minimum tax rates Above/below SCC
Timing	Gradual decline towards 2057	Changes subject to political decision (unless indexed)



	EU-ETS	EU Energy taxes
Aim	CO ₂ -emission reduction	CO ₂ reduction, air quality, congestion, etc
Scope	50% CO ₂ -emissions (Large emitters only + aviation)	Small emitters Scattered picture across fuels
Price	Market (below SCC) Market stability reserve	Minimum tax rates Above/below SCC
Timing	Gradual decline towards 2057	Changes subject to political decision (unless indexed)
Overlap	Not any more (CDM)	Yes (both tax bases and rates)



Lessons for design of pricing primary system failure

- Price base (aim and scope) of different types of pricing instruments key element
 - ETS usually part of wider pricing scheme (role of energy or implicit carbon taxes) Lesson 1: Pigovian gap analysis should check carbon price base properly
- Levels of indirect carbon prices (e.g. 'energy' tax rate) should also factor in other externalities properly

Lesson 2: Pigovian gap analysis of price should also account for other externalities relevant for the tax base

• PM Interaction with instruments to address secondary failure (subsidies)



	EU-ETS	Key design element
Aim	Reduction CO ₂ -emission	Absolute cap reducing CO ₂ emissions to 0 in 2057
Scope	50% CO_2 -emissions (Large emitters + aviation)	Installations above 20MW everywhere in EU
Price	Market (below SCC) Market stability reserve	Interemporal flexibiity Banking policy rules to steer carbon price
Timing	Gradual decline towards 2057 (political decision)	Overall linear reduction factor of 2.2% each year
Overlap	No	CDM option in the past

• Reference point: EU ETS design



Linking issues: key concerns

- Key concerns:
 - 1. Efficiency gains
 - 2. Design differences between ETS systems
 - 3. Role of overlapping (other) instruments with ETS

Ad 1. Efficiency gains: to what extent does a broader global market coverage offer global welfare gains?

Linking could provide a more comprehensive level playing field and cost reductions, but at what costs?

Example 1: credibility of CDM

Example 2: lower price also reduces (innovation) incentives



Ad 2. Design differences ETS systems: what are implications of differences in aim, scope, price, timing and overlapping (linked) instruments?

Differences may backfire:

Example 1: absolute vs relative targets

Example 2: flexibility provisions (intertemporal, price floors vs MSR)

Ad 3. Overlapping (other) instruments:

To what extent do overlapping instruments (taxes, subsidies) create positive or negative spillovers?

Example: Leakage concerns of local subsidies for innovative CO₂-abatement technologies



Careful carbon pricing

- Pros and cons of linking ETS systems requires a careful analysis of consequences of design differences
- Role of ETS should be linked to the wider Pigovian gap analysis of carbon pricing in general
 - Should also include (differences in) local carbon and energy taxes and other externalities
- Role of ETS should also be considered in the broader perspective of instrument choice for transitions
 - Should also include secondary market failure and its interaction



Some literature on carbon pricing

- Fell, Hintermann and Vollebergh (2015) *Carbon Content of Electricity Futures in Phase II of the EU ETS*, The Energy Journal, 2015, 36, 4
- Sen, Vollebergh & Harding (2016), Energy taxation in OECD countries: Effective tax rates across countries, users, and fuels, in J. Strand (ed), Economics and Political Economy of Energy Subsidies, MIT Press
- Brink, Vollebergh & van der Werf (2016), *Carbon pricing in the EU: Evaluation of different EU ETS reform options*, Energy Policy, 97, 603-617.
- Parry and Vollebergh (2017), Reforming the EU Energy Tax Directive: Assessing the Options, in: K. Pittel, I. Parry & H. Vollebergh (eds), Energy Tax and Regulatory Policy in Europe, MIT Press
- Sen and Vollebergh (2018), The Effectiveness of Taxing Carbon Content of Energy Consumption, Journal of Environmental Economics and Management, 92, 74-99

