

LIFE DICET workshop

November 2019

: vivideconomics

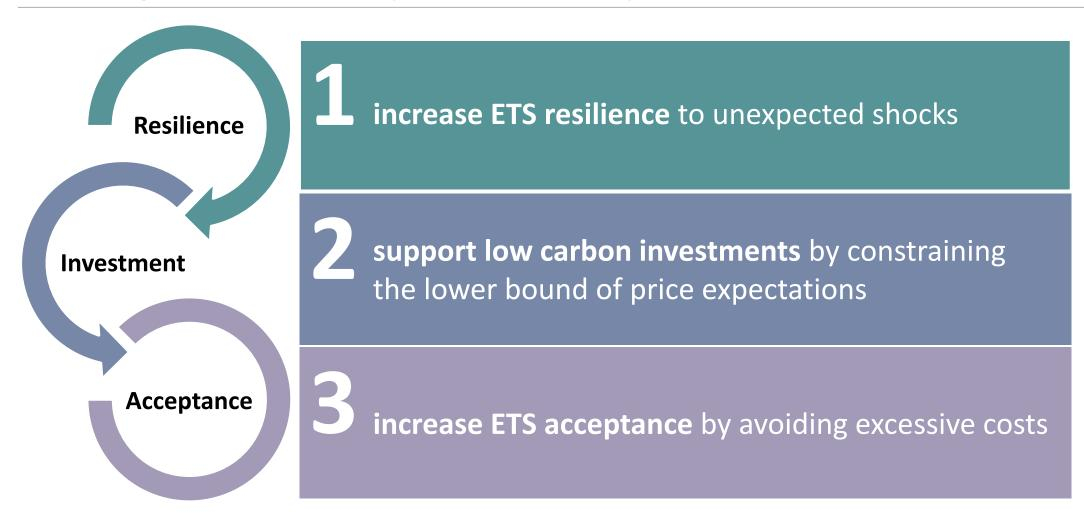
Contents

- **1. The purpose** of market stability measures
- **2. Experiences** with market stability measures
- 3. The design of market stability measures
- 4. Implications of market stability mechanisms for linking

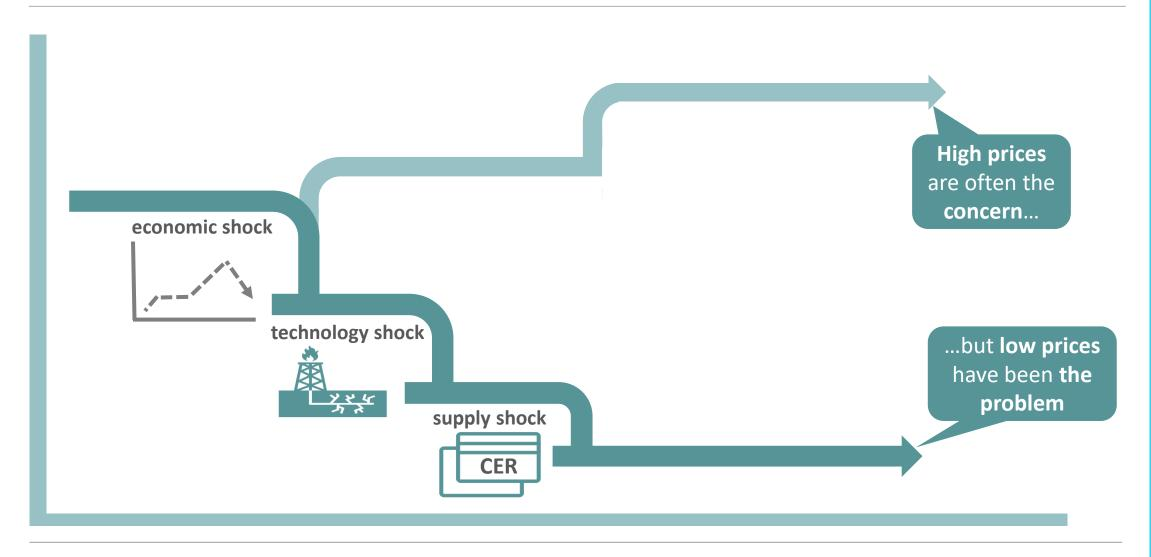
All major ETS now have some form of market stability measure

Mechanism	Market stability measures
EU ETS	— Market Stability Reserve (MSR)
New Zealand ETS	— 1-for-2 allowance price discount— Allowance price ceiling
California-Quebec ETS	— Auction reserve price— Allowance price containment reserve (APCR)
Chinese regional pilots	— Mixed: auction price floors/ceilings and allowance reserves
RGGI	 Auction reserve price Cost containment reserve (CCR) Emissions containment reserve (ECR) [from 2021]

Well-designed market stability mechanisms can provide three desired services



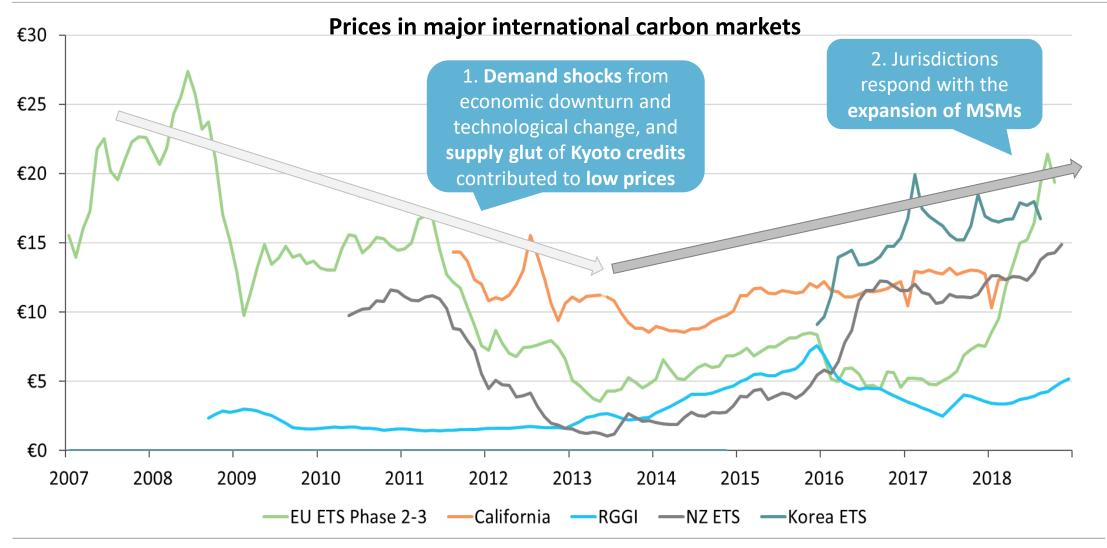
Unexpected demand and supply shocks can result in low prices that undermine investment



Contents

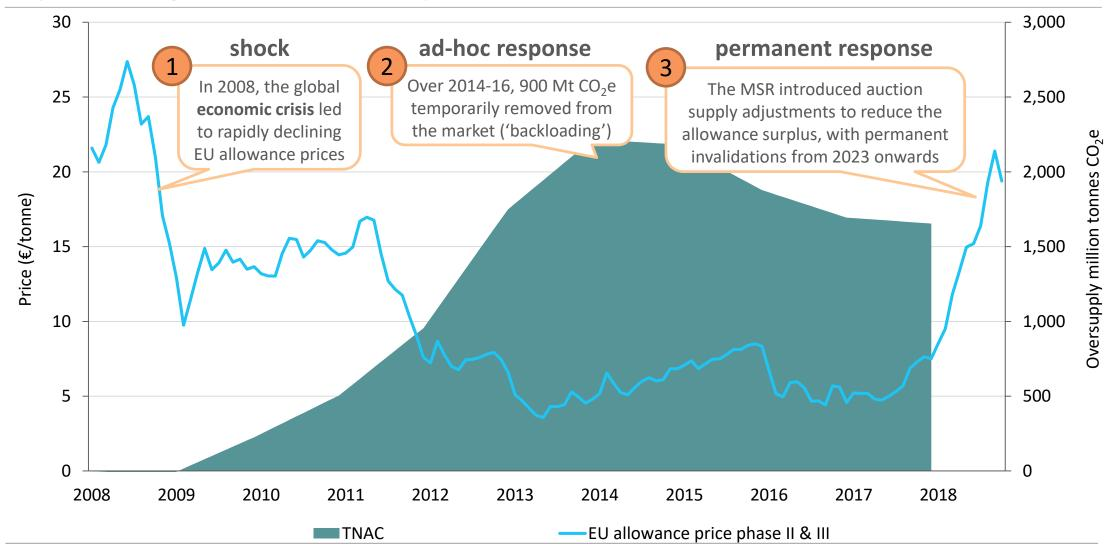
- 1. The purpose of market stability measures
- 2. Experiences with market stability measures
- **3.** The design of market stability measures
- 4. Implications of market stability mechanisms for linking

To address unexpected demand shocks major carbon markets implemented MSMs

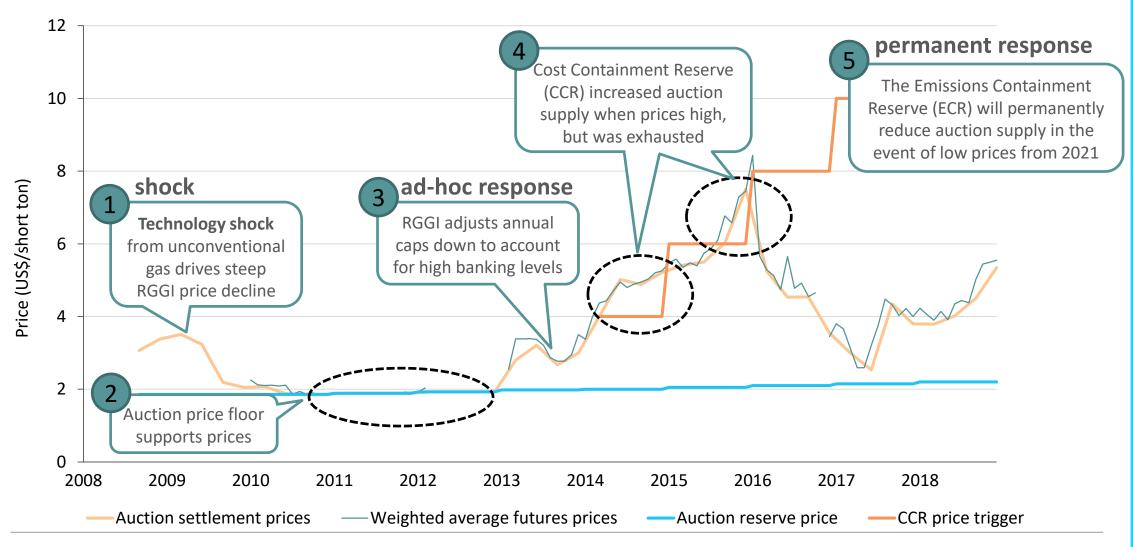


^{*}USD/EUR exchange rates from OECD, Monthly Monetary and Financial Statistics, extracted January 2019

The EU ETS first mitigated unexpected economic shock through backloading before implementing the market stability reserve (MSR)



RGGI learned lessons from the EU ETS, first by introducing with a price floor and CCR and now with the planned mechanism for a permanent supply response



Contents

- 1. The purpose of market stability measures
- **2. Experiences** with market stability measures
- **3.** The design of market stability measures
- 4. Implications of market stability mechanisms for linking

The design of a market stability measures can vary along six key characteristics

Feature	Market stability measures
Policy intent	— Support or contain prices, or both
Decision criteria	— Discretionary or rules-based?
Intervention triggers	— Price based or quantity-based
Bounds of intervention	— Unlimited (hard impact on prices) or limited (soft impact on prices)
Breadth of intervention	— All or just some emissions (and units)
Impact on emissions budget	— Temporary or permanent?

These features can be used to define the key stability mechanisms across the different systems (selection only)

Feature	EU ETS – MSR	NZ ETS – Fixed price ceiling	CAL – Quebec, Auction Reserve Price	CAL – Quebec, APCR	RGGI – Auction reserve price	RGGI – CCR	RGGI - ECR	
Policy intent	Support and contain price	Contain price	Support price	Contain price	Support price	Contain price	Support price	
Decision criteria	Rules based	Rules based	Rules based	Rules based	Rules based	Rules based	Rules based	
Intervention triggers	Quantity	Price	Price	Price	Price	Price	Price	
Bounds of intervention	Bound	Unbound	Unbound	Bounded	Unbound	Bounded	Bounded	
Breadth of intervention	All	All	Limited (only auctioned allowances)	All	Limited (only auctioned allowances)	All	All	
Impact on emissions budget	Permanent (from 2023)	N/A	Temporary	Temporary	Permanent	Permanent	Permanent	

International experiences reveal three main insights on the design of MSMs



Implementing measures through allowance auctions is the most common and simple approach



Designing measures with a permanent supply response provides a more robust long term signal



Rule-based interventions may prove superior to discretionary interventions in influencing long term price expectations

Contents

- **1. The purpose** of market stability measures
- **2. Experiences** with market stability measures
- **3.** The design of market stability measures
- 4. Implications of market stability mechanisms for linking

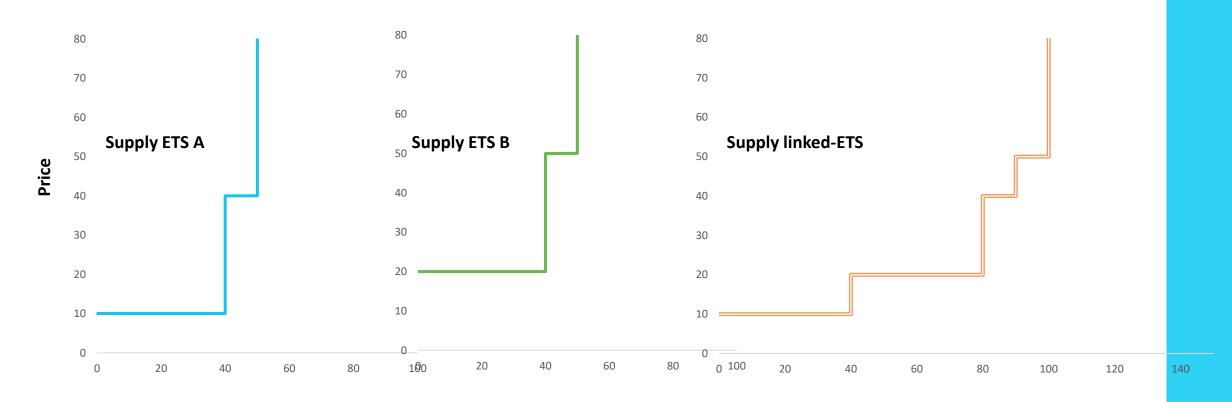
The interaction between linking and market stability mechanisms depends on a range of factors

The implications of linking markets where one or both have market stability measures depends on a number of factors:

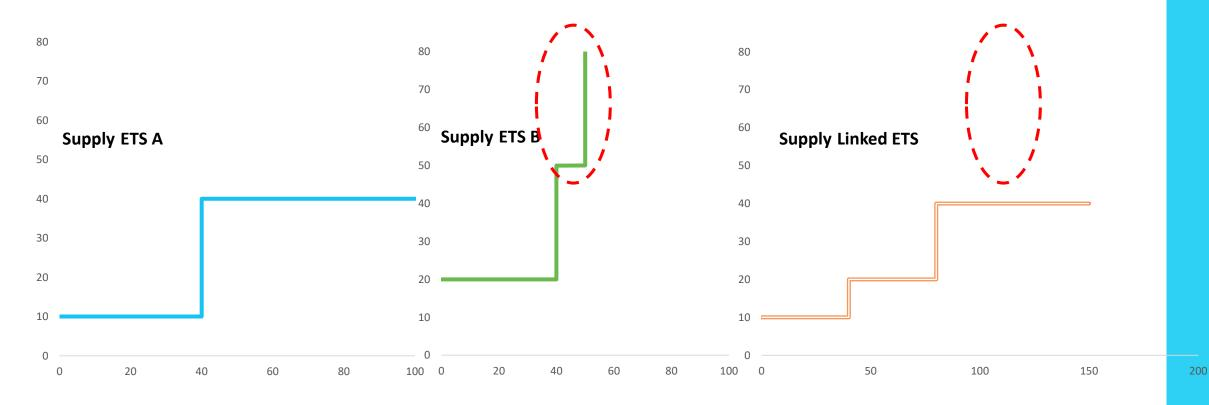
- Whether the market stability mechanism is bounded or unbounded
- The relative size of the jurisdictions linking
- Whether the different jurisdictions have price based thresholds or quantitybased threshold

Even if a robust linking regime between two or more jurisdictions can be identified, it can have implications for other aspects of system design

When market stability mechanisms are bounded, linking of two similar sized ETSs can result in a 'well-behaved' stepped supply curve



But when market stability mechanisms are unbounded then this will 'spillover' to the linked market, making mechanisms in the other jurisdictions obsolete



Bounded and unbounded market stability measures have various interactions

	Bounded	Unbounded	No stability mechanism
Bounded	Bounded mechanisms in some or all linking jurisdictions can coexist.	If bounded mechanism activates before unbounded mechanism then can co-exist. If unbounded mechanism activates first, bounded mechanism is obsolete	Bounded mechanism continues to operate but without recalibration will be less effective
Unbounded		Whichever mechanism activates first renders the other mechanism obsolete. Need to make sure min p _{ceiling} > max p _{floor}	Unbounded mechanism influences both schemes (but could be expensive!)
No stability mechanism			Normal linking

Size matters when considering linking with market stability mechanisms

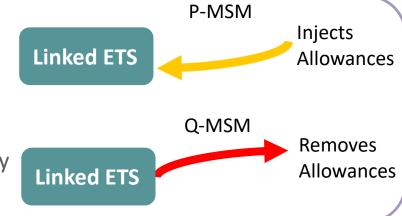
It is generally more challenging for a small system to maintain its stability mechanism when linking to a large system:

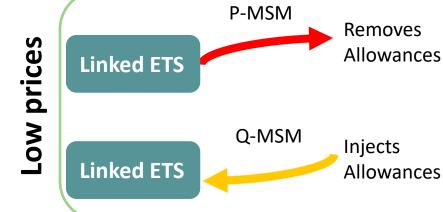
- If unbounded, then it could become very expensive or otherwise difficult (e.g. for NDC compliance) to implement
- If bounded, then much less likely to have a decisive impact on market prices and outcomes

Linking systems that contain price and quantity mechanisms is more difficult than linking systems that both use the same type of system

 If ETS A has a hard price ceiling and the linked price hits the ceiling, then it's MSM will injects allowances

 However, if it is linked to ETS B with a Q-MSM expectations of continued high future prices might increase banking significantly and its MSM will remove allowances

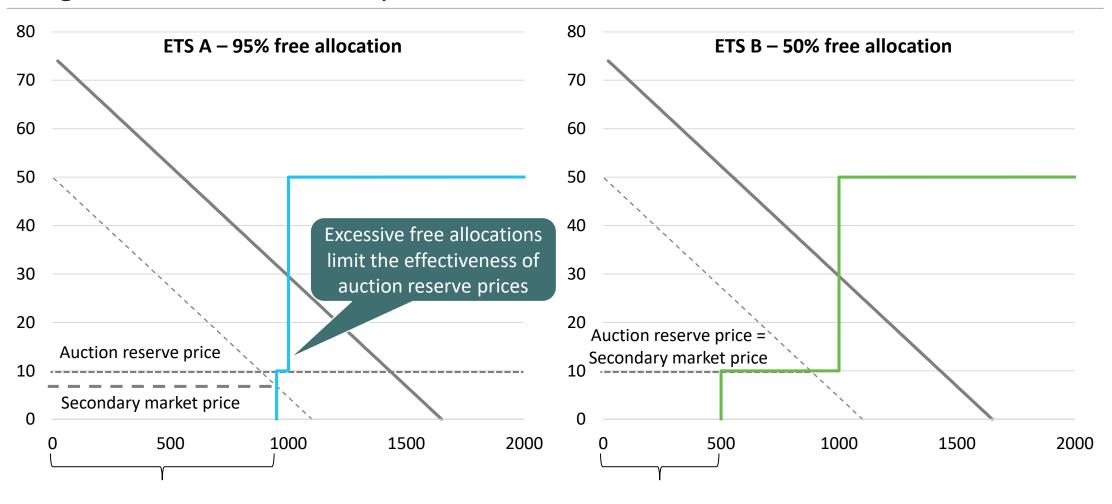




High prices

- If ETS A has a P-MSM and the linked price hits its price floor, it's MSM will withhold/remove allowances
- However, if it is linked to ETS B with a Q-MSM expectations of continued low future price might limit banking and its Q-MSM will inject allowances into the market

Linking systems may market stability mechanisms may require coordination on other design features to ensure they continue to be effective



If systems A and B link, the high share of free allocation in system A could undermine the auction reserve price mechanism in system B

An alternative to bounding the market stability mechanism is to bound the extent of linking

Options might include:

- one-way linking,
- taxes on international transfers,
- quantitative restrictions,
- exchange rates,
- discounts

More work is required in understanding how these mechanisms might interact with different forms of market stability mechanism

Contact us: John Ward

163 Eversholt Street Associate Director

London T: +44 (0)844 8000 254

NW1 1BU E: john.ward@vivideconomics.com

Company Profile

Vivid Economics is a leading strategic economics consultancy with global reach. We strive to create lasting value for our clients, both in government and the private sector, and for society at large.

We are a premier consultant in the policy-commerce interface and resource and environment-intensive sectors, where we advise on the most critical and complex policy and commercial questions facing clients around the world.

The success we bring to our clients reflects a strong partnership culture, solid foundation of skills and analytical assets, and close cooperation with a large network of contacts across key organisations.

Practice areas

Climate Strategy
Earth Observation
Growth & Development
Public & Private Finance

Cities & Infrastructure Energy & Industry Natural Resources



Market stability measures worldwide can be categorised using this structure

	F	Price	Floors	Allowance reserve					Price C	eilings	Other measures							
	res	tion erve ice	Top-up charge	Lim	ited w	ithdrav	wals	Lir	nited i	njectic	ons	Fixed- price option	Price discount	Exchange volatility control	olatility interv		retionary rventions	
Trigger (P or Q)	1	Р	Р	P Q		Q	Q P		Р	Р	Price volatility		P&Q					
Supply adjustment (Permanent, Temporary)	Р	Т	NA	Р	Т	Р	Т	Р	Т	Р	Т	Р	NA	NA	T&P			
Examples*	RGGI	WCI	UK CPF; Aus. CPM	RGGI - ECR		EU ETS - MSR	RGGI - CCR	WCI APCR	NZ ETS; Aus. CPM	NZ ETS	China Pilots	China pilots	K-ETS	Tokyo-Saitama ETS				

^{*}Notes: Colour of Examples' cells illustrates policy intent of MSM – Green: support prices; Red – Contain prices; Yellow: both; All MSMS can be implemented across all covered or only a subset of emissions

Purpose

Experience

Design

